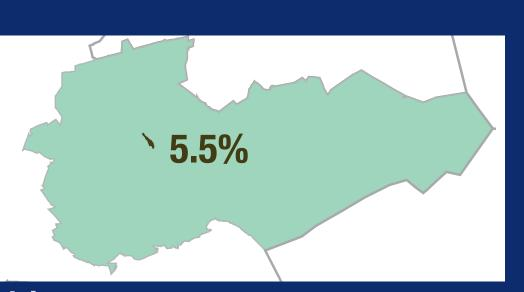


Ward 16 in a nutshell

Size

Ward 16 in comparision to the Stellenbosch population:

(8 626 of 155 733 or 5.5%)



Demographics

Stellenbosch

0 to 14 year olds = 22.8%**15** to **64** year olds 1 = **72.3%**

65 years+

¹Working age population

Coloured = 52.2% **Black Africans** = 28.1%

4.9%

White 18.5%

Indian/Asian = 0.4% **Employment**

Ward 16

0 to 14 year olds = 24.4% $15 \text{ to } 64 \text{ year olds}^1 = 70.8\%$ **65** years+ 4.8%

¹Working age population

Coloured

Black Africans = 86.6% = 5.7%

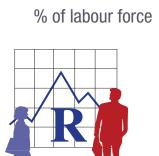
White = 6.6%

= 0.4%

Indian/Asian

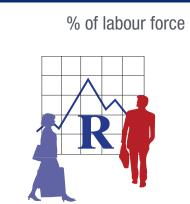
Stellenbosch

= 84.8% **Employed 5.2%** Unemployed =



Ward 16

= 80.0% **Employed** Unemployed = 20.0%



Monthly income % of employed Ward 16

Stellenbosch

R1 601 - R3 200 = 24.4%R801 - R1 600 = 17.1% R3 201 - R6 400 = 12.4%



R801 - R1 600 = 16.6%

R1 601 - R3 200 = **30.4%** R3 201 – R6 400 = **18.4%**

% of employed

20 years and older Ward 16

Stellenbosch 53.6% No matric

23.5% **Matriculated** 16.3% **Higher education**

68.0% No matric

20.6% **Matriculated** 3.2% **Higher education** Type of dwelling



20 years and older

% of households

% of households

% of households Ward 16

Stellenbosch

17.3% Informal dwelling/shack in informal/squatter settlement 10.1% Flat or apartment

57.3% House or brick/concrete structure

65.6% House or brick/concrete structure

22.4% Semi-detached house



% of households Ward 16

Stellenbosch

67.5% Electricity 13.9% No heating source

Paraffin

Lighting source

92.9% Electricity

9.6%

Regional/local water scheme **7.8**% Borehole

Refuse removal

91.0% Flush toilets connected to sewerage system or septic tank

1400

1200

1000

87.0%

4.7%

Unemployment by ward

once a week Own refuse damp

Local authority/private company at least

Heating source

97.8%

Electricity Lighting source 100% Electricity

92.8% Regional/local water scheme

Refuse removal

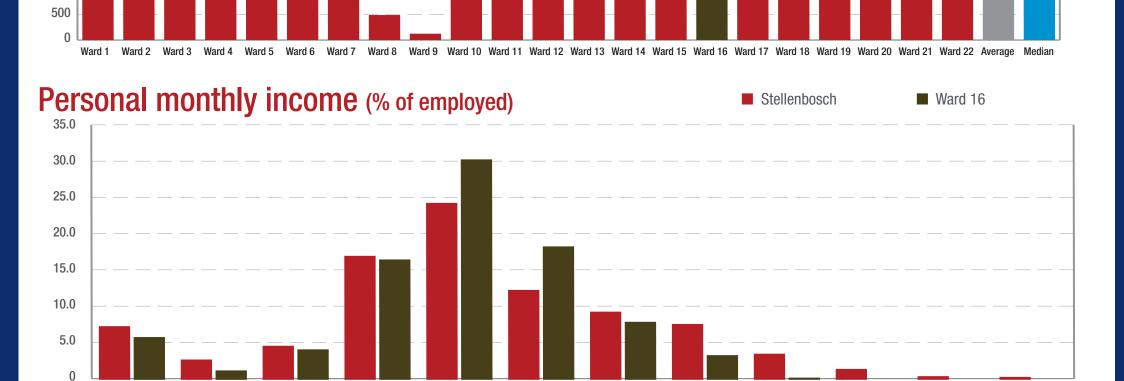
95.0% Flush toilets connected to sewerage system

How does Ward 16 compare to other Wards?

100% Local authority/private company at least

R25601 - R51200 R51201 - R102400 R102401 - R204800 R204801 or more

800 600 400 200 **Employment by ward** 5000 4500 4000 3500 3000



Stellenbosch

Highest level of education attained (% of 20 years and older)

